# **DX07 Series**USB Type-C™ Connector

Connector Training Module

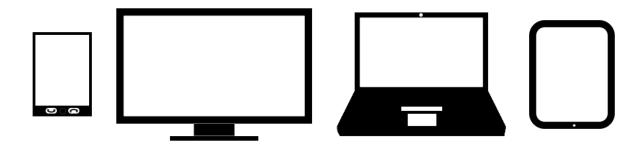


#### **JAE DX07 Series**

USB Type-C™ Connector

#### **Application Examples**

- Smartphones
- Tablets
- PCs
- Monitors/TVs
- Digital cameras
- Other consumer devices



#### **DX07 Series Overview**

The next-generation USB Type-C™ interface has been defined by the USB-IF<sup>(Note)</sup> for connecting current and future consumer and industrial devices such as mobile phones, various PCs, and imaging devices. It features a reversible plug that enables insertion and removal in the right side up, or up side down orientation. It also supports USB 3.1 transmission speeds of up to 10Gbps, and a maximum of 5A of power. JAE's new family of Type-C™ connectors, the DX07 Series, includes plugs, receptacles, and harnesses.

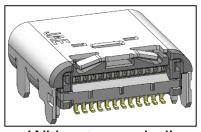


\*Note\* - USB Implementers Forum, Inc. is a non-profit corporation founded by the group of companies that developed the Universal Serial Bus specification.

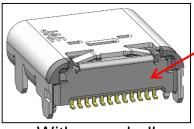
#### **DX07 Series Features**

#### User friendly - Reversible insertion

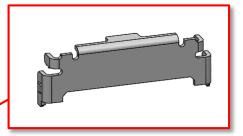
- Compatible with Universal Serial Bus (USB) Type-CTM Cable and Connector Specification
- Compatible with SuperSpeed USB 3.1 communication
- Supports a maximum of 5A and 20V of power for charging
  - Compatible with USB Power Delivery
- Reversible plug allows for easy insertion and removal
- Superior EMI / EMC characteristics with multiple ground contact points
- Friction lock included within plug connector
- Rear shell option available for SMT variants



Without rear shell




With rear shell




Optional rear shell for extra shielding

# **General Specifications**

No. of Contacts	24	
Rated Current	Terminal No. A1, A4, A9, A12, B1, B4, B5, B9, B12 are DC 1.25A (maximum), Others are DC 0.25A	
Rated Voltage	ted Voltage AC 20V r.m.s.	
Contact Resistance	t Resistance 40mΩ max. (initial)	
Dielectric Withstanding Voltage	ctric Withstanding Voltage AC 100V r.m.s. for 1minute	
Insulation Resistance	100MΩ min. (initial)	
Operating Temperature Range	-30 Deg. C ~ +80 Deg. C	
Mating Durability	10,000 cycles	

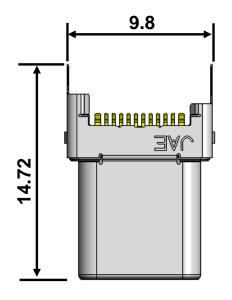


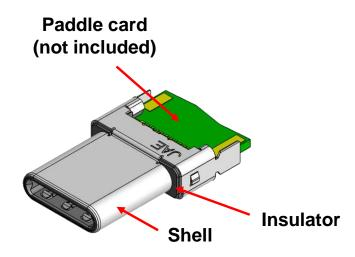


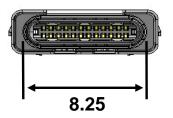
\*All units in mm

#### Plug

p/n: DX07P024MJ1



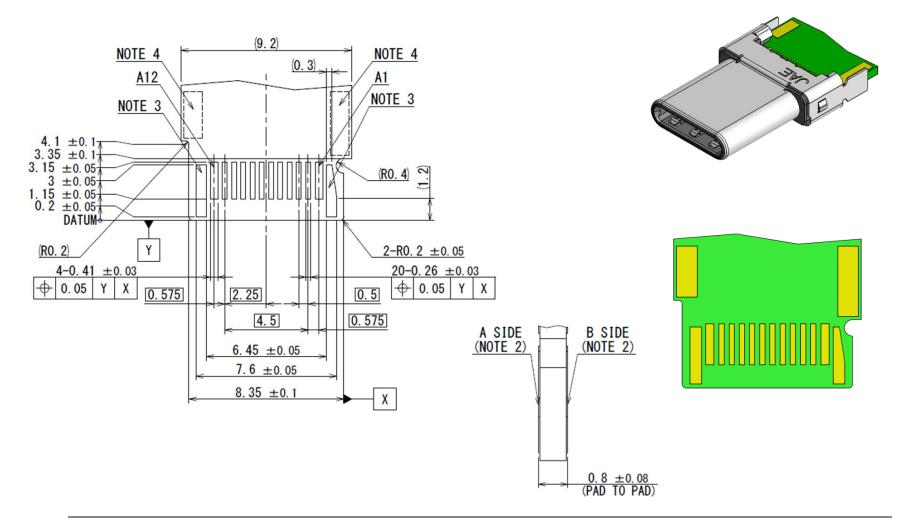




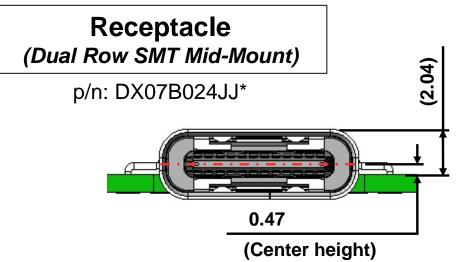


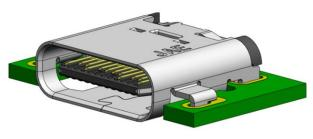
\*All units in mm

#### Plug

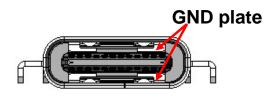


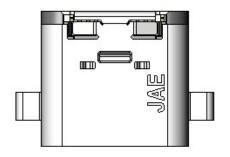
\*All units in mm

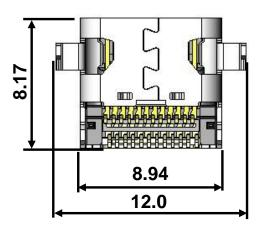




(Dual Row SMT Mid-Mount)



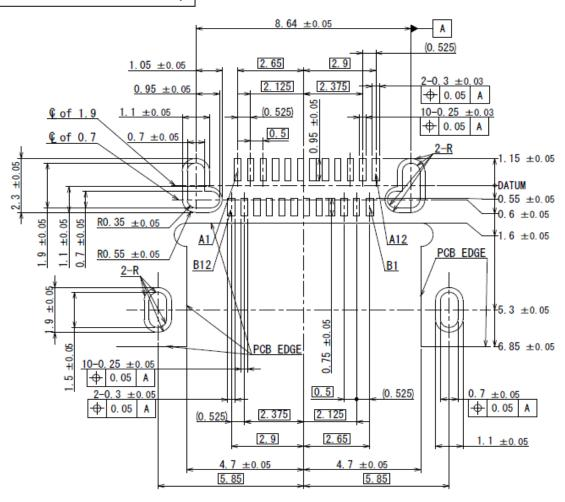


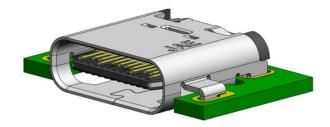


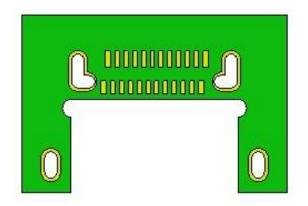
\*All units in mm

#### Receptacle

(Dual Row SMT Mid-Mount)



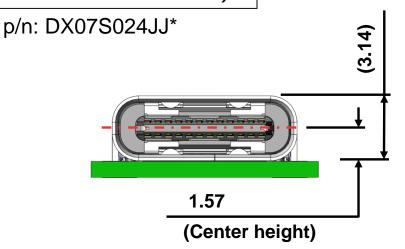


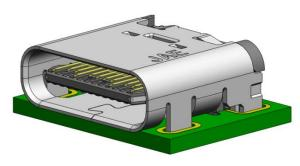


Footprint will be on the Type C<sup>™</sup> spec for dual row SMT mid mount.

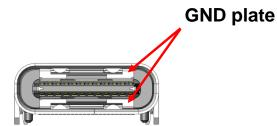
\*All units in mm

# Receptacle (Dual Row SMT On-board)

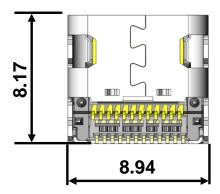




(Dual Row SMT On-board)



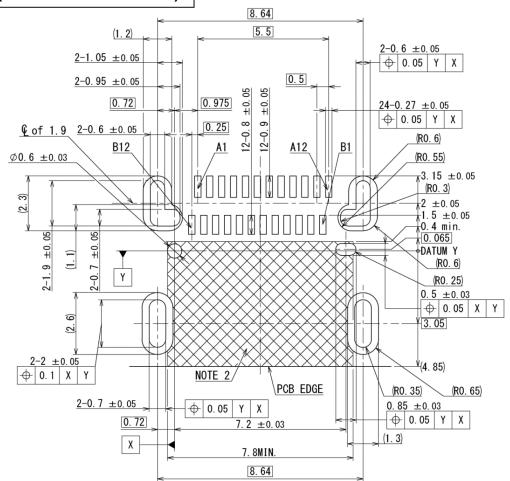




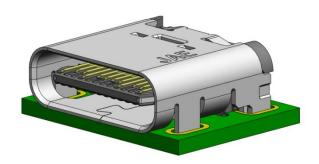
\*All units in mm


#### Receptacle

(Dual Row SMT On-board)

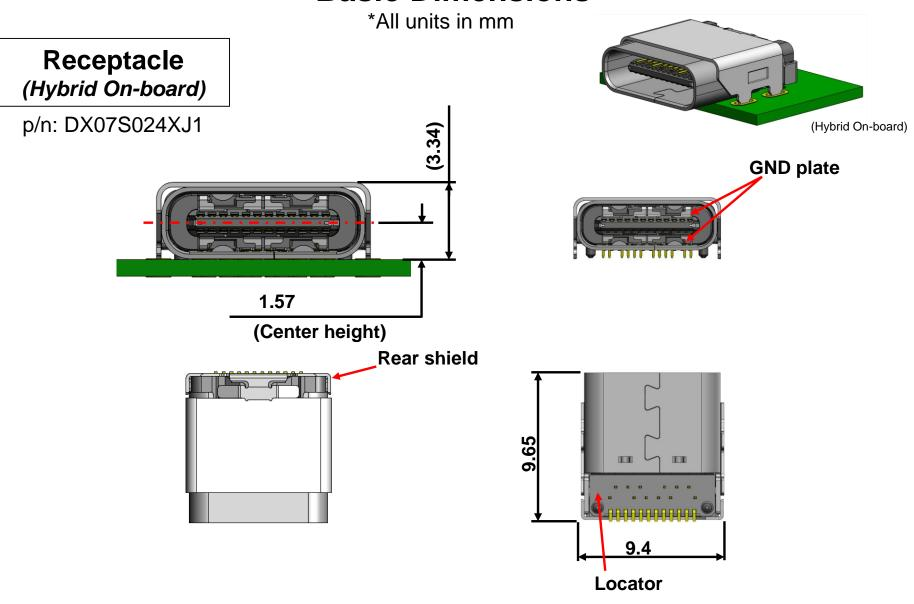


NOTE2.NO PCB ROUTING ALLOWED IN THIS AREA.



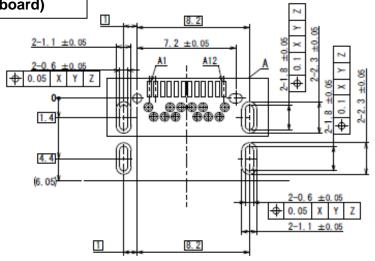


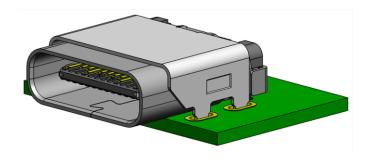
Not compatible with reference footprint on the Type  $C^{TM}$  spec.

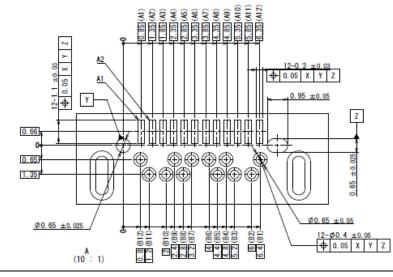


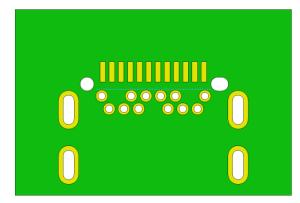
\*All units in mm



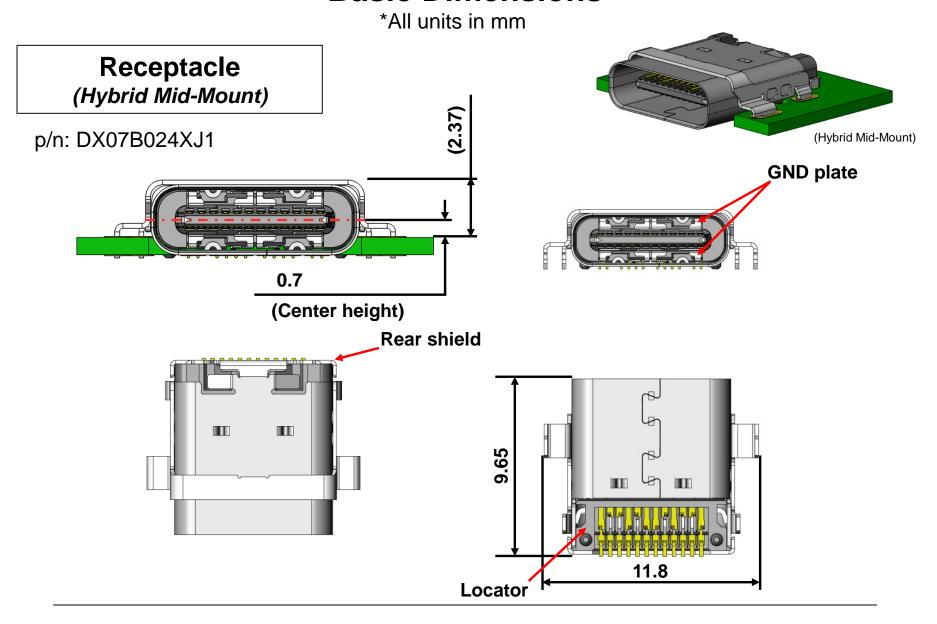








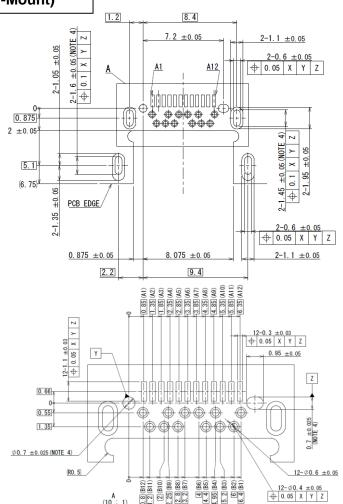
Not compatible with reference footprint on the Type C<sup>™</sup> spec.

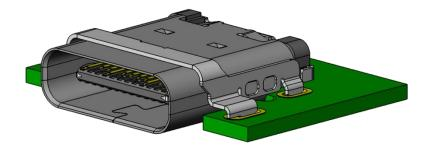


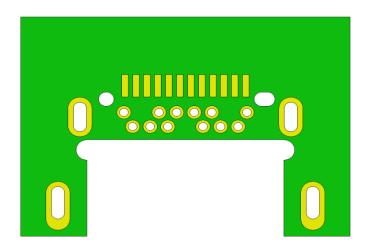
\*All units in mm

#### Receptacle

(Hybrid Mid-Mount)







Not compatible with reference footprint on the Type  $C^{TM}$  spec.


### **Materials and Finishes**

Dual Row SMT Receptacle					
Component	Material / Finish				
Insulators	Synthetic Resin				
Rear Shield (optional)	Stainless Steel w/ Nickel Plating				
Shell	Stainless Steel w/ Nickel Plating				
Ground Plate	Stainless Steel w/ Nickel Plating				
Mid Plate	Stainless Steel w/ Nickel Plating				
Contacts	Copper Alloy w/ Contact area: Gold Flash plating over Palladium-Nickel over Nickel Solder tails: Gold Flash plating over Nickel				

Hybrid Receptacle					
Component	Component Material / Finish				
Insulator	Synthetic Resin				
Rear Shield	Stainless Steel w/ Nickel Plating				
Bracket	Stainless Steel w/ Nickel Plating				
Shell	Stainless Steel w/ Black Nickel Plating				
Ground Plate	Stainless Steel w/ Nickel Plating				
Mid Plate	Stainless Steel w/ Nickel Plating				
Contacts	Copper Alloy w/ Contact area: Gold Flash plating over Palladium-Nickel over Nickel Solder tails: Gold Flash plating over Nickel				

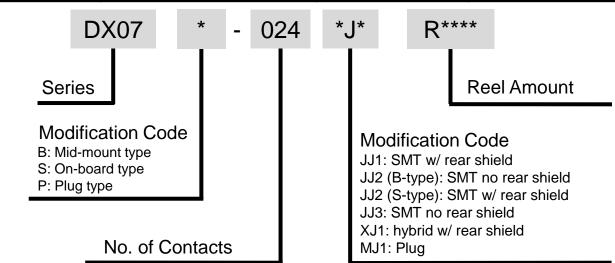
# Materials and Finishes (continued)

Plug					
Component	Component Material / Finish				
Contact	Copper Alloy w/ Contact area: Gold Flash plating over Palladium-Nickel over Nickel Solder tails: Gold Flash plating over Nickel				
Ground Spring	Stainless Steel w/ Nickel Plating				
Friction Lock	Stainless Steel				
Shell	Stainless Steel w/ Nickel Plating				
Insulator	Heat Resistant Resin / Black				
Inner Insulator	Heat Resistant Resin / Black				
Insulation Tape	Polyimide				
Protection Cap	Heat Resistant Resin / Black				



## **Ordering Information**

	Туре	Part Number	Rear Shield	SJ Drawing
Dlug		DV07D004M44D4500		SJ115803 (Individual Connector)
	Plug	DX07P024MJ1R1500	-	SJ115804 (Reeled Product)
		DX07B024JJ1R1500	Yes	SJ115850 (Individual Connector)
				SJ115851 (Reeled Product)
Receptacles	Mid mount tuno	DX07B024JJ2R1500	No	SJ115996 (Individual Connector)
	Mid-mount type			SJ115997 (Reeled Product)
		DX07B024XJ1R1300	Yes	SJ116121 (Individual Connector)
				SJ116122 (Reeled Product)
	On-board type	DX07S024JJ2R1300	Yes	SJ115946 (Individual Connector)
				SJ115947 (Reeled Product)
		DX07S024JJ3R1300	No	SJ115994 (Individual Connector)
				SJ115995 (Reeled Product)
		DX07S024XJ1R1100	Yes	SJ116123 (Individual Connector)
				SJ116124 (Reeled Product)



#### **Summary**

- USB 3.1 high speed signaling supported
- Mid-mount and On-board type receptacles available
- User-friendly Reversible insertion
- Optional rear shell
- Friction lock equipped
- Enhanced EMI performance
- Power delivery supported (3A/5A)



